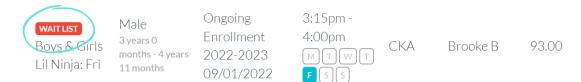
Joining a waitlist

If the class you are interested in is currently full, you are able to join the waitlist. *Joining waitlists is completely free!



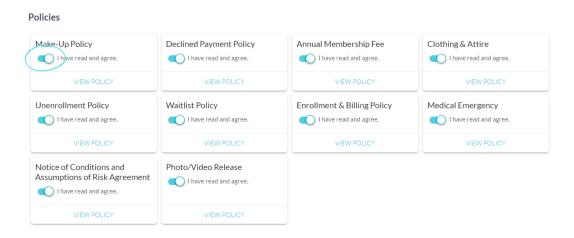
- 1. Select the class with the waitlist icon.
- 2. Select add to cart.



3. Select the student(s) you would like to enroll in the class.



4. Then, view agree to the policies.



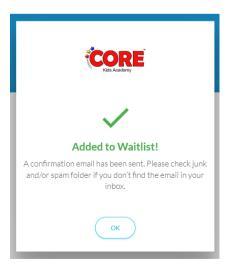
5. Scroll back up to the top and select add.



6. Continue to checkout and select accept enrollment fees and continue. *You will not be charged for joining a waitlist.



7. Now you have been added to the waitlist!



As spaces become available in that class, we go down the waitlist and will send you an email. You are welcome to add to multiple waitlists or even enroll in a class and be on the waitlist for your preferred class time!